



SPECIFICATION FOR APPROVAL

KINDLY RETURN A SET WITH YOUR COMPANY'S OFFICIAL STAMP ON APPROVAL OF THIS ITEM

CUSTOMER'S NAME:				
CUSTOMER'S MODEL NO. :				
CUSTOMER'S PART NO. :				
DESCRIPTION:	Diele	ctric Filter		
Semitel'S MODEL NO. :	SE8R626			
VERSION:		В		
DATE:	2022/12/21			
Attachments:	Prepared By	Checked By	Approved By	
Product Specification				
Sample Qty. :	Hebe Deng 2022/12/21	Liang Wong 2022/12/21	Eric Chang 2022/12/21	
Test Data				

Semitel International Ltd.,	TEL: 886-2-86922121	FAX: 886-2-26483379
	12F, No.183, Sec.1, Datong City 22145, Taiwan	Rd., Xizhi Dist., New Taipei





Revision Record

Version	Revision Date	Revision For Items	Reason For Revision
A	2022/12/19	New Revision	-
В	2022/12/21	Operating temperature range and storage temperature range changed from -40∼+85°ℂ to -40∼+115°ℂ MAX	Customer Request

Semitel'S MODEL NO. :	SE8R6265A320_9.36_Xxx	CUSTOMER'S MODEL NO. :	
VERSION:	В	CUSTOMER'S PART NO. :	
DATE:	2022/12/21		





1.FEATURES

- Small Size, Light weight
- SMT package soldering
- Ideal for Microwave telecommunication

2.SPECIFICATIONS

NO.	ITEM	SPEC	UNIT
1	Center Frequency [fo]	6265	MHz
2	Bandwidth [BW]	fo±160【6105~6425】	MHz
		2.5 max.@6105~6155 MHz	
3	Insertion Loss in BW	2.3 max.@6155~6375 MHz	dB
		3.0 max.@6375~6425 MHz	
4	VSWR in BW	2.0 max	ratio
5	Attenuation	55 min. @10~5000MHz 50 min. @5150~5895MHz 50 min. @6585~6665MHz 50 min. @6665~7125MHz	dB
6	Impedance	50	Ω

[^] All Parameters are measured with 50 Ω system at +25 $^{\circ}\mathrm{C}$ if not specified.

Semitel'S MODEL NO. :	SE8R6265A320_9.36_Xxx	CUSTOMER'S MODEL NO. :	
VERSION:	В	CUSTOMER'S PART NO. :	
DATE:	2022/12/21		

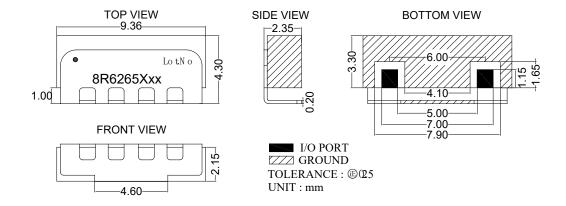




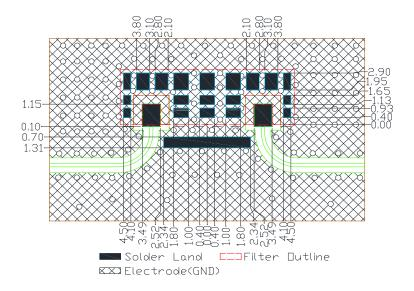
3.OUTLINE DRAWING

- 3.1. Filter drawing
- 3.2. SE8R6265A320_9.36_Xxx

marking showing 8R6265Xxx= A~Z, xx=01~99 mean for project series code.)



4.RECOMMENDED PC BOARD PATTERN



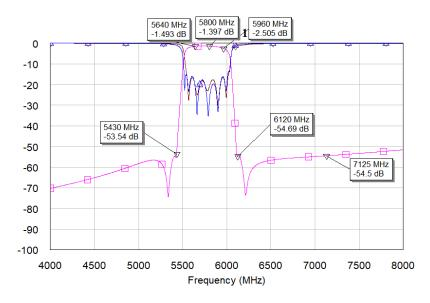
- The recommendation of steel mesh thickness: 0.08mm.
- The recommendation of soldering paste: M705-S101HF(VM)-S4.

Semitel'S MODEL NO. :	SE8R6265A320_9.36_Xxx	CUSTOMER'S MODEL NO. :	
VERSION:	В	CUSTOMER'S PART NO. :	
DATE:	2022/12/21		

Semitel International Ltd.,



5.FREQUENCY RESPONSE



备注:整体频率低了465MHz,对应频点做了平移,大概参考。

6.ABSOLUTE MAXIMUM RATINGS

Operation Temperature Range	-40~+115℃ MAX
Storage Temperature Range	-40~+115℃ MAX
Input Power	2 W(Average)/20 W(peak)

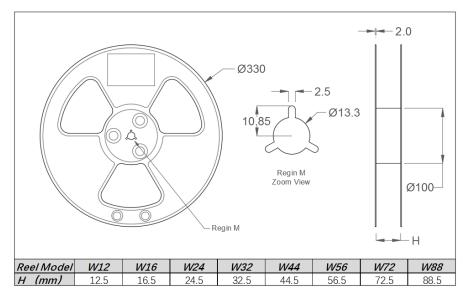
Semitel'S MODEL NO. :	SE8R6265A320_9.36_Xxx	CUSTOMER'S MODEL NO. :	
VERSION:	В	CUSTOMER'S PART NO. :	
DATE:	2022/12/21		

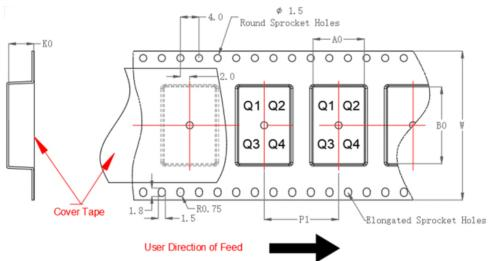
Semitel International Ltd.,





7.PACKAGE INFORMATION





Package Dimension (mm)							
Device Reel No. W A0 B0 K0 P1 Mark Quadrant							
SE8R6265A320_9.36_Xxx(8R6265Xxx)	W24	24	4.8	9.8	2.8	12	Q3

Semitel'S MODEL NO. :	SE8R6265A320_9.36_Xxx	CUSTOMER'S MODEL NO. :	
VERSION:	В	CUSTOMER'S PART NO. :	
DATE:	2022/12/21		

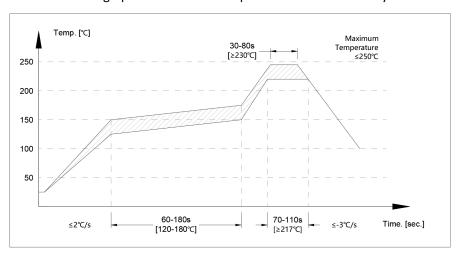
Semitel International Ltd.,





8.NOTES

- 1.Reflow condition
- 1.1 Pb-Free reflow condition is shown in the graph below.
- 1.2 SAC305 solder paste is recommended.
- 1.3 The temperature shown in the graph is the surface temperature of the filter body.



- Soldering Iron is prohibited for installation or repairing of the filter.
- Use the hot gas repair station for removing and replacing the filter, do not exceed 250 ℃ (filter surface temperature) during rework.
- 2.This product is RoHS 2.0 compliant.
- 3. Moisture Sensitivity Level: MSL-1.
- 4.The dielectric ceramic filter belongs to brittle products, it is necessary to avoid extreme heat and cold.
- 5.The solder area under the filter should be divided into smaller patches with narrow strips of resist area. This is to help the evacuation of the gasses generated from the solder paste during reflow process.
- 6. The filter will be tested on EVB with 50Ω impedance, the performance should completely satisfy the specification requirements.
- 7. When the surface-mount filter is installed in metal cavity, to achieve best performance of the filter, it is recommended that the filter top is in contact with the metal housing with conductive spring or conductive sponge.

Semitel'S MODEL NO. :	SE8R6265A320_9.36_Xxx	CUSTOMER'S MODEL NO. :	
VERSION:	В	CUSTOMER'S PART NO. :	
DATE:	2022/12/21		